New Strategies for the Generation of Large Heteropolymetalate Clusters: The β -B-SbW₉ Fragment as a Multifunctional Unit

Michael Bösing, Ina Loose, Heinrich Pohlmann and Bernt Krebs*

Abstract: Proceeding from the α -*B*-SbW₉O₃₃ fragment **1**, various novel large heteropolyanions ([Na₂Sb₈W₃₆O₁₃₂(H₂O)₄]²²⁻ (**2**), [Sb₂W₂₂O₇₄(OH)₂]¹²⁻ (**3**) and [Sb₂W₂₀M₂O₇₀(H₂O)₆]⁽¹⁴⁻²ⁿ⁾⁻ (**4**); Mⁿ⁺ = Fe³⁺, Co²⁺, Mn²⁺, Ni²⁺) have been obtained in crystalline form by systematic synthesis. Their unexpected structures have been studied by X-ray diffraction: **2**, **3** and **4** contain β -SbW₉ units connected to each other by Sb³⁺ ions, WO₂/WO₂OH groups, and WO₂/Mⁿ⁺(H₂O)₃ groups, respectively. Structural details and especially the systematic synthesis strategy for the formation of these interesting polytungstates are discussed in order to explain the unusual behaviour of **1** in aqueous solution under different reaction conditions.

Keywords antimony · heteropolyanions · polyoxometalates · synthesis design · tungsten

Introduction

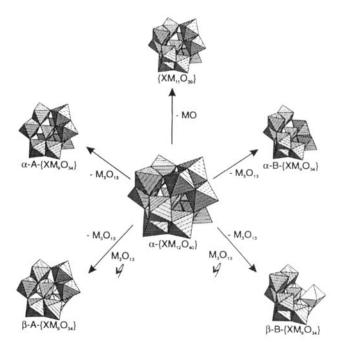
The chemistry of the early transition elements, particularly tungsten, molybdenum and vanadium, in aqueous solution is dominated by the formation of polyoxoanions. The first compounds of this remarkable class of metal-oxygen clusters were reported over 150 years ago, and new anions with interesting topologies and/or different heteroelements are still being discovered.^[1] Owing to their unusual properties (high charges and ionic masses, oligomeric cluster structures, high solubility, etc.) some of these polyanions have applications in chemical analysis, catalysis and medicine.^[2-4] At present more than 70 different elements have been reported as constituents of heteropolyanions. Nonetheless, some types of anions are preferred due to their particular stability, for example the well-known Keggin, Dawson, Anderson and Dexter-Silverton structures.^[5] Formally their formation can be described as exemplified by Equation (1).^[6] The driving force for this behaviour (even for the

$$12[MoO_4]^{2-} + [HPO_4]^{2-} + 23H^+ \longrightarrow [PMo_{12}O_{40}]^{3-} + 12H_2O$$
(1)

generation of the relatively simple α -Keggin structure type anions $[XM_{12}O_{40}]^{n-}$ with an extremly high formation tendency, Scheme 1) is still not clearly understood.^[7]

Complex, largely unknown reaction mechanisms are responsible for these self-organisation processes; this makes a straightforward reaction route for their syntheses difficult, even in some

[*] Prof. Dr. B. Krebs, Dipl.-Chem. M. Bösing, Dipl.-Chem. I. Loose, Dr. H. Pohlmann Anorganisch-Chemisches Institut der Universität Wilhelm-Klemm-Str. 8, D-48149 Münster (Germany) Fax: Int. code +(251)83-38366 e-mail: krebs@ uni-muenster.de



Scheme 1. The α -Keggin structure and its relationship to some deficient (lacunary) species. For α -A- XM_9O_{34} and $XM_{11}O_{39}$ the effective interconversion reactions are reversible, whereas for the three other XM_9O_{34} anions the arrows represent only a structural relationship. The reverse conversion of β -A- XM_9O_{34} and α -B- XM_9O_{34} to the Keggin anion is, however, possible.

apparently simple cases. Beyond this, there are larger more or less labile anions produced from subunits of these structures that have not yet been synthesised by a systematic scheme; examples are derivatives of lacunary polyoxometalates in which one or more metal atoms have been discarded, specifically complexes of $XM_{11}^{[8-13]}$ or $XM_{9}^{[14-16]}$ units (Scheme 1).

A suitable method of preparation seems to be the production of large highly negatively charged (and therefore soluble) intermediate subunits. These transferable units can then be stabilised by electrophilic protection groups or joined together in polycondensation reactions.^[17, 18] An example of this useful strategy is the dimerisation of the molybdoarsenate $[(AsOH)_3(MOO_3)_3$ - $(AsMo_9O_{33})]^7$. After protonation, the monomeric fragment reacts as a stable intermediate of $[AsMo_9O_{33}]^9^-$ to give the dimeric anion $[(AsOH)_6(MOO_3)_2(O_2Mo-O-MOO_2)_2$ - $(AsMo_9O_{33})_2]^{10-.[19]}$ According to this general idea, we report here a strategy for the systematic synthesis of large Sb-containing polymetalate clusters with the ability to fix various transition-metal elements.

Results and Discussion

Starting from the α -*B*-[SbW₉O₃₃]⁹⁻ fragment **1**, we prepared a series of hitherto unknown interesting large heteropolytungstate clusters: $[Na_2Sb_8W_{36}O_{132}(H_2O)_4]^{22-}$ (2), $[Sb_2W_{22}O_{74}(OH)_2]^{12-}$ (3) and $[Sb_2W_{20}M_2O_{70}(H_2O)_6]^{(14-2n)-}$ (4); $M^{n+} = Fe^{3+}$, Co^{2+} , Mn^{2+} , Ni^{2+} . All these compounds were characterised by X-ray structure analyses, elemental analyses and IR absorption spectroscopy. Clusters **2**, **3** and **4** were synthesised by means of a strategy based on the general idea described in this paper. Furthermore, different intermediates $(\beta$ -*B*-SbW₉O₃₃ (1^a), Sb_2W₉O₃₅ (1^b), SbW₁₀O₃₇ (1^c) and Sb_2W₂₀O₇₀ (1^d)) are postulated to explain the strategy by a likely reaction mechanism.

Synthesis: The syntheses of the present heteropolyanions are described clearly by Equations (2)–(5), where $M^{n+} = Fe^{3+}$,

$$9[WO_4]^{2^-} + Sb^{3^+} + 6H^+ \longrightarrow [SbW_9O_{33}]^9 + 3H_2O$$
 (2)

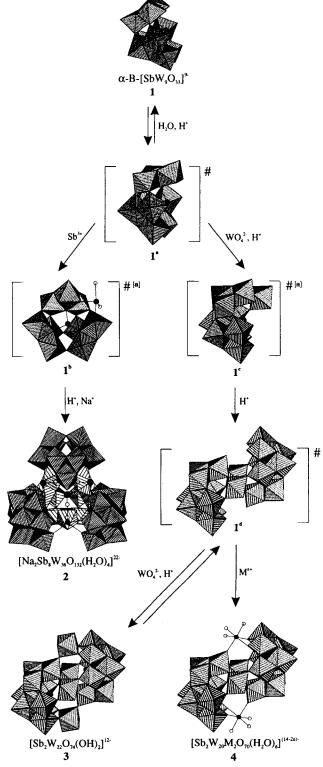
 $4[SbW_{9}O_{33}]^{9^{-}} + 4Sb^{3^{+}} + 2Na^{+} + 4H_{2}O \longrightarrow [Na_{2}Sb_{8}W_{36}O_{132}(H_{2}O)_{4}]^{22^{-}} (3)$ 2

$$2[SbW_{9}O_{33}]^{9^{-}} + 4[WO_{4}]^{2^{-}} + 14H^{+} \longrightarrow [Sb_{2}W_{22}O_{74}(OH)_{2}]^{12^{-}} + 6H_{2}O \quad (4)$$
3

$$[Sb_{2}W_{22}O_{74}(OH)_{2}]^{12^{-}} + 2M^{n^{+}} + 8H_{2}O \longrightarrow$$
$$[Sb_{2}W_{20}M_{2}O_{70}(H_{2}O)_{6}]^{(14-2n)^{-}} + 2[WO_{4}]^{2^{-}} + 6H^{+} \quad (5)$$
4

 Co^{2+} , Mn^{2+} , Ni^{2+} . The strategy for generation of these compounds is illustrated in Scheme 2 and can be explained by the following reaction steps:

Starting fragment: The first step in the sequence of syntheses is the preparation of the starting fragment 1. The α -B-XW₉ type of this anion is obtained from the reaction of Na₂WO₄·2H₂O and Sb₂O₃ in aqueous solution at pH 7.5. This reaction must be carried out in a nonacidic medium to avoid further condensation reactions. Besides, the unshared pair of electrons at the Sb³⁺ centre prevents condensation reactions with [WO₄]²⁻ anions to form a complete spherical structure.^[20] This is a basic requirement for the further steps of synthesis. Oxidation of the Sb^{III} to Sb^V would lead to completion of the metal-oxygen



Scheme 2. Suggested reaction route with likely postulated intermediates $(1^a, 1^b, 1^c, and 1^d)$ to generate large heteropolytungstate clusters containing β -*B*-SbW₉ fragments (2, 3 and 4) produced from 1. [a] For the intermediates 1^b and 1^c only one of the two possible enantiomers is shown.

framework with formation of α -Keggin type anions. Because of its high charge, 1 tends to be stabilised by cations or to undergo further condensation reactions, depending on the pH value of the solution. We know from the X-ray structure analysis that in neutral solutions 1 is stabilised by Na⁺ ions to give the dimeric

product with a belt of univalent cations between the two α -*B*-SbW₉ anions. The resulting sodium compound can be isolated easily.

Generating intermediates: The second step involves the production of the hypothetical intermediates 1^a, 1^b and 1^c. An aqueous solution of 1 contains α - and β -species of the B-SbW₉ anion at equilibrium.^[21] As would be expected, **1** has a higher tendency to undergo condensation reactions in an acidic medium than in neutral solution. Therefore, the configuration of the α -B-SbW_a anion has to be changed into a conformation that makes further protonation and condensation more likely. Formally this is an isomerisation of the α -type to the β -type anion 1^a. The terminal oxygen atoms of the resulting fac-WO₃ group are more strongly basic than those of WO, and WO units and therefore offer sites for further polymerisation.^[22] Probably the resulting β -B-SbW₉ anion is directly protonated to obey the Lipscomb rule. There are some other less condensed β -type fragments that may develop from the α -B-SbW_o anion as well. For example, the SbW₇ fragment, a constitutive subunit of [NaSb₉W₂₁O₈₆]^{18-,[23]} could be formed, or a putative β -B-SbW₈ unit, which has an analogous fragment in [As2W8031H]7-[24] Nevertheless, a more acidic reaction milieu renders less condensed intermediates unlikely and, indeed, 2, 3 and 4 consist mainly of intact β -B-SbW₉ subunits. This indicates the important role of this fragment as intermediate in their synthesis.

Intermediate 1^a then reacts as a nucleophile with the electrophilic groups $\text{Sb}^{3+[17]}$ or $[WO_4]^{2-}$ acting as anti-Lipscomb units^[18,25] to give the intermediates $\text{Sb}_2W_9O_{35}$ (1^b) and $\text{Sb}W_{10}O_{37}$ (1^c). In both cases a pair of structurally closely related enantiomeric intermediates might be formed. In particular, the condensed SbO₂ group and the WO₄ group are placed between the protonated *fac*-WO₃ group and a WO₂ group of a neighbouring W₃O₁₃ subunit in 1^a. However, the formation of 1^b and 1^c stabilises the highly negatively charged anion 1; it supplies enough space for further condensation reactions at the side of the anion with the lone pair of electrons at the Sb^{III} centre, a necessary condition for the generation of larger clusters.

Condensation of intermediates: The third step in the strategy consists of stepwise condensation to form larger clusters. Intermediates 1^b (two pairs of enantiomers) react after protonation at pH 6.5 to give the $[Na_2Sb_8W_{36}O_{132}(H_2O)_4]^{22-}$ anion (2), which combines four β -B-SbW₉ subunits with Na⁺ and Sb³⁺ between them. The condensation results from the reaction of two Sb^{III}-OH groups and two protonated WO₂ groups of each intermediate with simultaneous separation of water and formation of four $(O_5W)_2 - O_2SbO_2 - (WO_5)_2$ bridges. The resulting structure is stabilised by two Na⁺ ions to build a distorted tetrahedral arrangement. In a similar fashion, intermediates 1° (one pair of enantiomers) react after protonation of each WO₄ group with a protonated WO₂ group of the other enantiomer to give the $[Sb_2W_{20}O_{70}]^{14-}$ ion 1^d. This unknown 20-nuclear heteropolyanion^[26] seems to be relatively stable and also obeys the Lipscomb rule. Another less likely possible route to 1^d is formally the condensation of 1^{a} with a speculative SbW₁₁O₄₁ unit. However, in a further reaction step 1^d can be even better stabilised by the addition of two fac-WO₃ anti-Lipscomb units at pH 4.5 or by addition of two $M^{n+}(H_2O)_3$ groups $(M^{n+} = Fe^{3+}, Co^{2+}, Mn^{2+}, Ni^{2+})$ to give **3** or **4**. The resulting $[Sb_2W_{22}O_{74}(OH)_2]^{12-}$ anion (**3**) consists of two β -*B*-SbW₉ subunits connected to each other by two WO₂ groups and two WO₂OH groups, respectively.

Exchange reactions: The formation of clusters of type 3 containing transition-metal atoms can be achieved in a final step by exchange reactions. Starting from an aqueous solution of 3, the addition of the transition-metal salts $[Fe(NO_3)_3 \cdot 9H_2O]$, $[CoCl_2 \cdot 6H_2O]$, $[Mn(NO_3)_2 \cdot 4H_2O]$ or $[NiCl_2 \cdot 6H_2O]$ leads to novel heteropolytungstates 4 with the general formula $[Sb_2W_{20}M_2O_{70}(H_2O)_6]^{(14-2n)-}$. [26, 27] The simple syntheses of these anions depend on the systematic substitution of two $M^{n+}(H_2O)_3$ groups for two relatively weakly binding fac-WO₂OH groups by moderate heating of the reaction solution. Obviously in this reaction 3 is reduced to the less condensed intermediate 1^d, which then reacts as a nucleophile with the electrophilic transition-metal ion $[M^{n+}(H_2O)_3]$ to give stabilised anions of 4. These heteropolytungstates are more stable in aqueous solution than anions of type 2 and 3 because of their high degree of condensation and the less negative charge of their whole anion framework.

Structural characterisation of the anions: Like many other heteropolyanions, 1, 2, 3 and 4 contain portions of the α -Keggin structure. This well-known cluster consists of four groups of three edge-sharing WO₆ octahedra, with corner sharing between adjacent octahedra of different groups. Removal of three adjacent corner-sharing octahedra results in an α -A-XW₉O₃₄ anion, removal of three edge-sharing octahedra gives an α -B-XW₉O₃₄ anion.^[28] In several tungstates single crystal X-ray studies have exposed an α -A-XW₉ unit^[29] and an α -B-XW₉ unit^[30] (X = P, As), respectively. The present clusters all belong to the B-XW₉ type (1 to the α -type and 2, 3 and 4 to the β -type anions).

In particular, the X-ray structure analysis of the sodium salt $Na_9[1] \cdot 19.5 H_20$ (Table 1) reveals a novel heteropolyanion derived from the α -Keggin structure (Figure 1). The cluster consists of three corner-sharing W_3O_{13} fragments with a Sb^{III} centre linked by triply bridged oxygen atoms. Each of these groups is composed of three edge-sharing WO₆ octahedra. The tungstate framework of this α -*B*-SbW₉ structure is held together by four different types of oxygen atoms.

Fifteen oxygen atoms O, of the cluster are terminally bonded to W^{VI} atoms with bond lengths between 1.72(1) and 1.77(1) Å. Oxygen atoms O_{w_2} connecting two W^{v_1} atoms have bond lengths between 1.87(1) and 2.12(1) Å, depending on the asymmetry of the bridges. This asymmetry is due to the strong trans effect of the terminally bonded oxo groups. Another type of oxygen atom, O_{w35b}, bridges three W^{VI} atoms with the Sb^{III} heteroatom and has $W-O_{W3Sb}$ bond lengths between 2.25(1) and 2.40(1) Å. Between these oxygen atoms (in the centre of the anion) the Sb^{III} atom has an average Sb-O_{w3Sb} bond length of 1.98 Å. A special feature of this SbW₉ structure is the nonbonding nature of the lone pair of electrons at the Sb^{III} centre. Together with the O_{W3Sb} atoms the heteroatom has a distorted Ψ -tetrahedral coordination. Bond lengths and selected bond angles are given in Table 2. In the crystal network of 1, two $[SbW_9O_{33}]^{9-1}$ anions related to each other by a centre of inversion face each

Table 1. Crystal structure data for compounds containing the anions $[SbW_9O_{33}]^{9-}$ (1), $[Na_2Sb_8W_{36}O_{132}(H_2O)_4]^{22-}$ (2) and $[Sb_2W_{22}O_{74}(OH)_2]^{12-}$ (3).^[37]

	Na ₉ [1]·19.5 H₂O	$[\mathrm{N}(\mathrm{CH}_3)_a]_{10}\mathrm{Na}_{12}[2]\cdot 26\mathrm{H}_2\mathrm{O}$	K ₁₂ [3]·27H ₂ O
formula	H ₃₉ Na ₉ O _{52,5} SbW ₉	$C_{40}H_{180}N_{10}Na_{14}O_{16}Sb_8W_{36}$	H ₅₆ K ₁₂ O ₁₀₃ Sb ₂ W ₂₂
M, gmol^{-1}	2862.62	11308.40	6499.60
crystal size, mm ³	$0.18 \times 0.32 \times 0.28$	$0.22 \times 0.35 \times 0.35$	$0.17 \times 0.27 \times 0.13$
crystal colour/habit	colourless plates	pale yellow plates	colourless plates
crystal system	triclinic	tetragonal	triclinic
space group	<i>P</i> 1 (no. 2)	$I\bar{4}2m$ (no. 121)	P1 (no. 2)
a, Å	11.534(4)	19.190(4)	12.543(4)
<i>b</i> , Å	13.829(6)	19.190(4)	12.835(4)
<i>c</i> , Å	17.179(6)	29.377(7)	16.381(5)
α, °	66.46(3)	90	80.06(3)
β, °	82.47(3)	90	74.20(3)
7, °	69.79(3)	90	71.31(2)
V, Å ³	2357(2)	10818(3)	2393(1)
Ζ	2	2	1
$\rho_{\rm calcd}, {\rm gcm}^{-3}$	4.03	3.47	4.51
μ , mm ⁻¹	22.64	20.16	27.60
F(000)	2550	10024	2828
scan mode	$\theta - 2\theta$	ω	$\theta - 2\theta$
Т, К	293	173	293
2θ range, °	$4 < 2\theta < 54$	$4 < 2\theta < 54$	$4 < 2\theta < 50$
indep. refins.	9631	3348	8473
obs. reflns. $(> 2\sigma(I))$	8633	2498	6201
variables	385	135	359
GOF on F^2	1.096	1.064	1.068
$R (> 2\sigma(I))$	$R_{1}[a] = 0.0494$	$R_1[a] = 0.0723$	R_1 [a] = 0.0684
	wR_2 [b] = 0.1250	wR_2 [b] = 0.1712	wR_2 [b] = 0.1633
R (all data)	R_1 [a] = 0.0554	R_1 [a] = 0.0990	R_1 [a] = 0.0997
	wR_2 [b] = 0.1308	wR_2 [b] = 0.1995	wR_2 [b] = 0.1876
$(\Delta/\rho)_{max}, e^{-} Å^{-3}$	2.99	2.49	3.85
$(\Delta/\rho)_{\rm min}$, e ⁻ Å ⁻³	-5.230	-2.806	-4.277

[a] $R_1 = \sum ||F_0| - |F_c||/\sum |F_0|$. [b] $wR_2 = [\sum w(F_o^2 - F_c^2)^2 / \sum w(F_o^3)^{1/2}$. $w_1 = 1/[\sigma^2(F_o^2) + (0.0809 P)^2 + 33.6856 P]$. $w_2 = 1/[\sigma^2(F_o^2) + (0.0943 P)^2 + 21.2919]$. $w_3 = 1/[\sigma^2(F_o^2) + (0.1066 P)^2 + 81.026 P]$. $P = (F_o^2 + 2F_c^2)/3$.

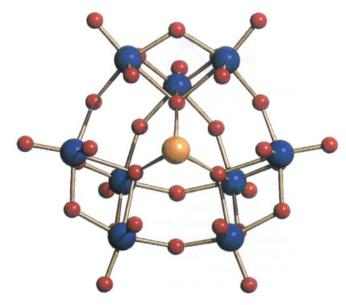


Figure 1. Structure of the $[SbW_9O_{33}]^{9-}$ anion 1 in Na₉SbW₉O₃₃·19.5H₂O (W = blue, Sb = orange, O = red).

other with their open sites. A belt of six Na⁺ ions connects both anions.

The X-ray structure analysis of the mixed sodium tetramethylammonium salt $[N(CH_3)_4]_{10}Na_{12}[2]\cdot 26H_2O$ (Table 1)^[31] shows an interesting large heteropolyanion containing four identical β -*B*-[SbW₉O₃₃]⁹⁻ fragments. This tetrameric structure has crystallographic $I\overline{4}2m$ symmetry. A view

of the anion along the fourfold axis is shown in Figure 2. Each of the four SbO₄ groups connecting two SbW₉ units is built of a Sb^{III} atom with Ψ -trigonal bipyramidal coordination (including the lone pair of electrons in the equatorial plane). The incomplete tungstate cage of the β -B-SbW₉ fragments consists of three edgesharing W₃O₁₃ groups with centred Sb^{III} atoms and can be derived from 1 by 60° rotation of one W₃O₁₃ subunit around the Sb-O_{w38b} binding vector. The Sb^{III} atoms in their centres are surrounded pyramidally by three oxygen atoms; the top of the pyramid is formed by the lone electron pair at the Sb atom. A special feature of 2 is the stabilisation of the metaloxygen framework by two sodium atoms; this results in a tetrahedral formation of SbW₉ subunits. They are located at the corners of these distorted tetrahedra; Na⁺ and Sb³⁺ are placed at the edges. As usual, different types of oxygen atoms connect the metal network of 2. The first four types are equivalent to the oxygen atoms of 1 with average bond lengths of $1.74 O_{t}$, 1.93 O_{w_2} , 2.29 $O_{w_{35b}}$ and 1.97 Å for the Sb-Owssb bond length in each SbW9 subunit. Between each of these units and the bridging Sb³⁺ ions there is an average W-O_{wsb} bond length of 1.84 Å, a short bond length of 1.91(2) Å for Sb-O_{wsb} (equatorial), and a relatively long bond length of 2.34(2) Å for $Sb-O_{WSb}$ (apical).

The bond lengths and angles in **2** are shown in Table 2. This large anion is comparable to structures of the general formula $[M^{m}As_{4}W_{40}O_{140}]^{(28-m)-}$; $M^{m+} = Na^{+}$, K^{+} , NH_{4}^{+} , Ba^{2+} .^[32] Both structures consist of four *B*-XW₉ units that are cyclically connected through four bridging groups (Sb^{III} atoms or *cis*-WO,

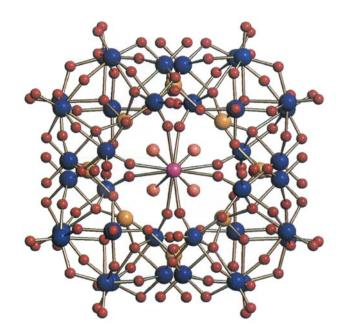


Figure 2. Structure of the large $[Na_2Sb_8W_{36}O_{132}(H_2O)_4]^{22-}$ anion **2** in $[N(CH_3)_4]_{10}Na_{12}[Na_2Sb_8W_{36}O_{132}(H_2O)_4]\cdot 26H_2O (W = blue, Sb = orange, Na = magenta, O = dark red, <math>H_2O = light red$ along the fourfold axis.

groups). The arsenatotungstate has a distorted tetrahedral structure with As atoms at the corners and M^{m+} in the centre of the anion. Unlike **2**, it is composed of α -type XW₉ fragments.^[33] The X-ray structure analysis of the potassium salt $K_{1,2}[3] \cdot 27 H_2O$ (Table 1) reveals a new heteropolyanion com-

posed of two identical β -*B*-[SbW₉O₃₃]⁹⁻ fragments joined together by four WO₆ octahedra. These dimeric [Sb₂W₂₂O₇₄(OH)₂]¹²⁻ anions have centres of inversion and form separate molecular units in the crystal (Figure 3). The bond lengths within each SbW₉ subunit are similar to those in **1**

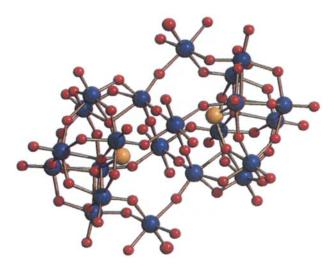


Figure 3. Structure of the $[Sb_2W_{22}O_{74}(OH)_3]^{12-}$ anion 3 in $K_{12}[Sb_2W_{22}O_{74}-(OH)_2]\cdot 27H_2O$ (W = blue, Sb = orange, O = dark red, OH = light red).

and **2**, with average values of 1.75 Å for W–O₁, 1.95 Å for W–O_{w2}, 2.29 Å for W–O_{w35b} and 2.01 Å for Sb–O_{w35b}. A remarkable feature of this cluster is the existence of WO₆ octahedra without any as well as with three terminal oxygen atoms. Only a few of these so-called anti-Lipscomb polyoxometalates have been characterised,^[34, 35] but this combination of rare structural properties is so far unknown elsewhere. Also the manner in which the β -B-XW₉ Keggin fragments are con-

Table 2. Bond lengths (Å) and angles (°) of the anions $[SbW_6O_{33}]^{9-}$ (1), $[Na_2Sb_8W_{36}O_{132}(H_2O)_4]^{22-}$ (2) and $[Sb_2W_{22}O_{74}(OH)_2]^{12-}$ (3) with standard deviations.

	1	2	3
W O, [a]	1.72(1) -1.77(1)	1.67(3)-1.77(3)	1.68(2) 1.88(2)
W O _w , [b]	1.87(1) 2.12(1)	1.78(2) 2.09(3)	1.78(2) 2.29(2)
W O _{w35b} [b]	2.25(1) - 2.40(1)	2.20(2) 2.38(2)	2.26(2) 2.33(2)
W Owsh	1.78(2) 1.91(2)		
Sb O _{wasb} [b]	1.97(1) - 1.99(1)	1.95(3) - 1.99(2)	2.00(2)-2.01(2)
Sb O _{ca} [c]		1.91(2)	
SbO _{ap} [d]		2.34(2)	
Na O		2.42(3)	
Na O _{H2Na} [b]		2.43(3)	
O-W-O _{cis}	72(1)-106(1)	,71(1) 105(1)	70(1) -105(1)
O-W-O _{trans}	157(1) - 172(1)	155(1)-174(2)	153(1) -176(1)
O-Sb-O _{cu} [c]		- 95(2)	
O-Sb-O _{ap} [d]		165(1)	
O-Sb-O [e]	91(1)	93(1) - 95(1)	89(1) 92(1)

[a] t = terminal. [b] The subscripted letters indicate the element(s) bonded. [c] eq = equatorial. [d] ap = apical. [c] Within the SbW_9 subunits.

1236 —

nected with one another is most uncommon. The unusual *fac*-WO₃ groups each have one terminal oxygen atom with an extremely long W–O_t bond of 1.88(2) Å. For this reason, these oxo groups are assumed to be protonated and therefore to obey Lipscomb's rule.^[35] Bond lengths and angles are presented in Table 2.

As shown by the crystal structures of $[Sb_2W_{20}M_2O_{70}(H_2O)_6]^{(14-2n)-}$ (M = Fe³⁺, Co²⁺, Mn²⁺, Ni²⁺), anions of type $4^{[36]}$ are closely related to 3. Two β -B-SbW₉ subunits are linked together by two corner-sharing WO₆ octahedra. Furthermore, two transition-metal atoms are bonded through two oxygen atoms of one unit and one oxygen atom of the other unit to the tungsten - oxygen framework (Figure 4). Formally the *fac*-WO₃ groups have been exchanged for transition-metal ions with three aquo ligands. This unusual formation leads to three free coordination sites at the transition-metal atoms that are completed by water molecules.

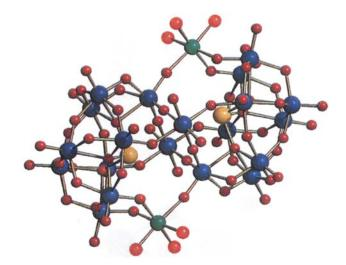


Figure 4. Structure of the $[Sb_2W_{20}M_2O_{70}(H_2O)_6]^{(14-2n)-}$ anions 4, $M^{n+} = Fe^{3+}$, Co^{2+} , Mn^{2+} , Ni^{2+} (W = blue, Sb = orange, M = green, O = dark red, $H_2O = light red$).

Conclusion

A series of novel antimony-containing heteropolyanions have been prepared and characterised by X-ray structure analyses. The α -B-XW_o structure type is shown in 1; fragments of the β -B-XW₉ structure type were found to form the larger clusters 2, 3 and 4. Besides this, a new general reaction route for the synthesis of large clusters containing Keggin fragments and transition metals is proposed: stable preorganised, highly negatively charged subunits (after intramolecular reorganisation, depending on the reaction milieu) react with electrophilic groups like Sb^{3+} or fac-WO₃ to give stabilised intermediates. By the coupling of these intermediates larger heteropolyanions (with particular sites between the Keggin fragments for exchange reactions) can be generated. They subsequently react with various transition metals to give heteropolytungstates like 4. This useful strategy opens a wide field in the synthesis of new polyoxometalates and has already been applied successfully to the preparation of several transition-metal-containing bismutatotungstates.[36]

Experimental Section

Crystal structure determination: Diffraction experiments were performed on a Siemens R 3 (for 1) and a Syntex P 2₁ diffractometer (for 2 and 3), respectively with Mo_{Kz} radiation ($\lambda = 0.71073$ Å) and with corrections for absorption (empirical), Lorentz and polarisation effects. The structures were solved by direct methods with the program SHELXS86 and refined (on F^2) with SHELXL93 by full-matrix least-squares. Oxygen atoms were refined isotropically; all other atoms were refined anisotropically. The three crystal structures exhibit the frequent appearance in this class of polyoxometalates of large disorder in the range of counterions and water molecules. Because of this, the exact formulae were determined by elemental analysis. Details of the data collection and processing, structure analysis and refinement for 1, 2 and 3 are summarised in Table 1.

Na₉[SbW₉O₃₃]·19.5H₂O (Na₉[1]·19.5H₂O): The salt of 1 was prepared by the reaction of Na₂WO₄·2H₂O (40 g, 121 mmol) in boiling water (80 mL) and dropwise addition of Sb₂O₃ (1.96 g,6.72 mmol) dissolved in concentrated HCl (10 mL). The mixture was refluxed for 1 h and allowed to cool slowly. Colourless crystals of Na₉[1]·19.5H₂O were formed after evaporation of one-third of the solution volume. Yield: 28.0 g (72%); H₃₉Na₉O_{52.5}SbW₉ 2862.62: calcd Sb 4.22, H₂O 11.79; found Sb 4.25, H₂O 12.18; IR (KBr): $\tilde{\nu} = 920, 890 (W-O_4), 767, 715 \text{ cm}^{-1} (W-O_{w2}).$

 $\begin{bmatrix} Na_2Sb_8W_{36}O_{132}(H_2O)_4 \end{bmatrix}^{22^-} (2): Solid SbCl_3 (1.20 g, 5.26 mmol) was dissolved in a boiling solution of Na_9[SbW_9O_{33}] · 19.5 H_2O (15.6 g, 5.24 mmol) in water (30 mL). The resulting yellow mixture was refluxed for 1 h at pH 6–7 and allowed to cool slowly. After addition of N(CH_3)_4Cl (6.8 g, 62 mmol) pale yellow microcrystals of [N(CH_3)_4]_{10}Na_{12}[Na_2Sb_8W_{36}O_{132}(H_2O)_4]. 72 H_2O (monoclinic form) were formed over several hours. Yield: 14.5 g (91%); C_{40}H_{272}N_{10}Na_{14}O_{208}Sb_8W_{36} 12137.01: calcd C 4.17, H 1.99, N 1.36, Sb 7.76, Na 3.07, H_2O 10.44; found C 4.02, H 2.06, N 1.31, Sb 8.03, Na 2.95, H_2O 10.68. Large crystals of the tetragonal modification [N(CH_3)_4]_{10}Na_{12}[Na_2Sb_8W_{36}O_{132}(H_2O)_4] · 26 H_2O used for the X-ray investigation were obtained after several days. C_{40}H_{180}N_{10} Na_{14}O_{162}Sb_8W_{36}$ 11308.31: calcd C 4.24, H 1.59, N 1.23, Sb 8.61, Na 2.85, H_2O 11.46; found C 4.11, H 1.65, N 1.28, Sb 8.89, Na 2.93, H_2O 11.83; IR (KBr): $\tilde{\nu} = 985$ (W O₁), 900, 865, 820, 775, 745 cm⁻¹ (W-O_{w2}).

 $[Sb_2W_{22}O_{74}(OH)_2]^{12-}$ (3): The sodium salt of 1 (10 g. 3.49 mmol) and $Na_2WO_4 \cdot 2H_2O$ (2.3 g, 6.99 mmol) were dissolved in water (10 mL) while gently heated. By dropwise addition of 1 M HCl (23.5 mL) the pH of the reaction mixture was set to 4–5; the mixture was then evaporated to one-third of its volume. After cooling, the sodium salt of **3** was formed with a yield of 6.7 g (63%). Crystals of $K_{12}[Sb_2W_{22}O_{74}(OH)_2] \cdot 27H_2O$ were obtained after recrystallisation of this compound with KCl (2.68 g, 35.9 mmol) in water (10 mL) by diffusion techniques. Yield: 4.6 g (67%); $H_{56}K_{12}O_{103}Sb_2W_{22}$ 6699.60: calcd Sb 3.70, K 7.28, H_2O 7.29; found Sb 3.77, K 7.26, H_2O 7.49; IR (KBr): $\tilde{v} = 950$ (W–O₁), 840, 800, 715 cm⁻¹ (W–O_{w2}).

 $[Sb_2W_{20}M_2O_{70}(H_2O)_6]^{(14-2n)-}$ (4; $M^{n+} = Fc^{3+}$, Co^{2+} , Mn^{2+} , Ni^{2+}): Salts of 4 were prepared by the reaction of stoichiometric amounts of 3 with the transition-metal salts $Fc(NO_3)_3 \cdot 9H_2O$, $CoCl_2 \cdot 6H_2O$, $Mn(NO_3)_2 \cdot 4H_2O$ and $NiCl_2 \cdot 6H_2O$ at pH 6–7 and 75° C.^[36]

Acknowledgments: This work was supported by the Deutsche Forschungsgemeinschaft, the Fonds der Chemischen Industrie, and Hoechst AG.

Received: February 13, 1996 [F 611]

- M. T. Pope, A. Müller, Angew. Chem. 1991, 103, 56-70; Angew. Chem. Int. Ed. Engl. 1991, 30, 34-48.
- [2] C. L. Hill, X. Zhang, Nature 1995, 373, 324 326.
- [3] R. Neumann, M. Gara, J. Am. Chem. Soc. 1995, 117, 5066 5074.
- [4] Y. Inouye, Y. Tokutake, T. Yoshida, A. Yamamoto, T. Yamase, S. Nakamura, *Chem. Pharm. Bull.* **1991**, *39*, 1638–40.
- [5] M. T. Pope, Heteropoly and Isopoly Oxometalates, Springer, Berlin, 1994.
- [6] V. W. Day, W. G. Klemperer, Science 1985, 228, 533 541.
- [7] J. F. Keggin, Nature 1933, 131, 908-909.
- [8] D. F. Katsoulis, M. T. Pope, J. Chem. Soc. Dalton Trans. 1989, 1483-1489.
- [9] R. K. C. Ho, W. G. Klemperer, J. Am. Chem. Soc. 1978, 100, 6772–6774.
- [10] W. H. Knoth, J. Am. Chem. Soc. 1979, 101, 759-760.
- [11] G. S. Chorghade, M. T. Pope, J. Am. Chem. Soc. 1987, 109, 5134-5138.
- [12] R. D. Peacock, T. J. R. Weakley, J. Chem. Soc. A. 1971, 1836-1839.
- [13] F. Ortéga, M. T. Pope, Inorg. Chem. 1984, 23, 3292-3297.
- [14] D. E. Katsoulis, M. T. Pope, J. Am. Chem. Soc. 1984, 106, 2737-2738.
- [15] L. Pettersson, I. Andersson, L. O. Öhmann, *Inorg. Chem.* 1986, 25, 4726–4733.
- [16] W. H. Knoth, P. J. Domaille, R. L. Harlow. Inorg. Chem. 1986, 25, 1577-1584.
- [17] A. Müller, E. Krickemeyer, S. Dillinger, H. Bögge, W. Plass, A. Proust, L. Dloczik, C. Menke, J. Meyer, R. Rohlfing, Z. Anorg. Allg. Chem. 1994, 620, 599-619.
- [18] M. I. Khan, A. Müller, S. Dillinger, H. Bögge, Q. Chen, J. Zubieta, Angew. Chem. 1993, 105, 1811–1814; Angew. Chem. Int. Ed. Engl. 1993, 32, 1780– 1785.
- [19] A. Müller, E. Krickemeyer, S. Dillinger, J. Meyer, H. Bögge, A. Stammler, Angew. Chem. 1996, 108, 183–185; Angew. Chem. Int. Ed. Engl. 1996, 35, 171–173.
- [20] R. Massart, R. Contant, J.-M. Fruchart, J.-P. Ciabrini, M. Fournier, *Inorg. Chem.* 1977, 16, 2916–2921.
- [21] R. Klein, B. Krebs, in *Polyoxometalates: From Platonic Solids to Anti-Retroviral Activity* (Eds.: M. T. Pope, A. Müller), Kluver, Dordrecht, **1994**, pp. 53.
- [22] P. Schreiber, K. Wieghardt, B. Nuber, J. Weiss, Polyhedron 1989, 8, 1675-1682.
- [23] J. Fischer, L. Ricard, R. Weiss, J. Am. Chem. Soc 1976, 98, 3050-3052.
- [24] M. Leyrie, A. Tézé, G. Hervé, Inorg. Chem. 1985, 24, 1275-1278.
- [25] W. N. Lipscomb, Inorg. Chem. 1965, 4, 132-134.
- [26] Ref. [21], p. 51.
- [28] The α, β, A, and B notation is discussed and the Keggin derivative structures are illustrated in G. Hervé, A. Tézé, *Inorg. Chem.* 1977, 16, 2115–2117.
- [29] C. M. Tourné, G. F. Tourné, T. J. R. Weakley, J. Chem. Soc. Dalton Trans. 1986, 2237–2242.
- [30] H. T. Evans, C. M. Tourné, G. F. Tourné, T. J. R. Weakley, J. Chem. Soc. Dalton Trans. 1986, 2699 - 2705.
- [31] Microcrystals of the mixed sodium tetramethylammonium salt [N(CH₃)₄]₁₀Na₁₂[2]·72H₂O have been obtained by the same experimental procedure: M = 12137.01, monoclinic, space group P2/n, a = 20.18(2), b = 19.079(8), c = 32.93(3) Å, $\beta = 92.16$ (8)°, V = 12670(8) Å³.
- [32] M. Leyrie, G. Hervé, Nouv. J. Chim. 1978, 2, 233-237.
- [33] F. Robert, M. Leyrie, G. Hervé, A. Tézé, Y. Jeannin, Inorg. Chem. 1980, 19, 1746-1752.
- [34] A. Müller, E. Krickemeyer, M. Penk, V. Wittneben, J. Döring, Angew. Chem. 1990, 102, 85 –87; Angew. Chem. Int. Ed. Engl. 1990, 29, 88 – 90.
- [35] L. Ma, S. Liu, J. Zubieta, Inorg. Chem. 1989, 28, 175-177.
- [36] Full reports on the syntheses and X-ray structure analyses will be published soon: M. Bösing, I. Loose, B. Krebs, unpublished results.
- [37] Further details of the X-ray investigations may be obtained from the Fachinformationszentrum Karlsruhe, D-76344 Eggenstein-Leopoldshafen (Germany), on quoting the depository numbers CSD-406489 (1), CSD-406488 (2) and CSD-406487 (3).